Weekly update on Variants of Concern (VOC)

18 January, 2023

Of all positive samples sequenced* in epi week 1 (January 01 - January 07) in BC, nearly all were confirmed Variants of Concern (VOCs). Over time, the distribution of variants demonstrate the temporality and changing nature of VOCs circulating as shown in Figure 1. Detection of BA.5, including all descendant sublineages, has plateaued in BC.

Due to the large diversity in BA.5 sublineages (>100 descendants), the total sequenced for each individual descendant strain is low and collapsed in the 'Other' category in Figure 1. Lineages sequenced in the most recent week of data available categorized as 'Other' are listed in the footnote of the figure. This report provides more detail for the breakdown of sequenced samples in the most recent six weeks of data available (Figure 5).

Data from epi week 1 may reflect partial data; estimates are expected to change as more specimens are received and sequenced.

Lineage SARS-CoV2 samples genome sequenced by BCCDC 7-day rolling frequency since January 1, 2022. Top 20 lineages only shown, remainder classified as 'Other' (Omicron) BA.1 (Omicron) BA.2.3 (Omicron) BA.1.1 (Omicron) BA.5.1 Frequency, % (7-day rolling average) (Omicron) BA.1.1.10 (Omicron) BA.5.2 (Omicron) BA.1.1.16 (Omicron) BA.5.2.1 75 (Omicron) BA.1.1.6 (Omicron) BA.5.6 (Omicron) BF.10 (Omicron) BA.1.15 (Omicron) BA.1.17.2 (Omicron) BF.7 (Omicron) BA.1.20 (Omicron) BQ.1.1 (Omicron) BA.1.3 (Omicron) BQ.1.2 (Omicron) BA.2 Other' (Omicron) BA.2.12.1 Samples sequenced per day (7 day rolling average) Number Feb 2022 May 2022 Apr 2022 Sep 2022 2022 2022 2022 2022 2022 2022 2022 2023

Figure 1. Twenty most prevalent lineages in British Columbia, June 1, 2022 - January 07, 2023

Other, in the most recent week of data, includes: BA.5.1.27, BA.5.2.34, BA.5.2.38, BA.5.5.1, BE.1.1.1, BE.1.2, BE.9, BF.11, BF.7., BN.1.3, BN.1.3.1, BQ.1, BQ.1.1.4*, BQ.1.2.*, BQ.1.3. BQ.1.5, BQ.1.8, BQ.1.8.2, BR.2.1, BW.1.1, CH.1.1, CK.1, CM.8.1, CV.1, DJ.1.1, other BA.2.*, XBB.1, XBB.1.5, XBB.2

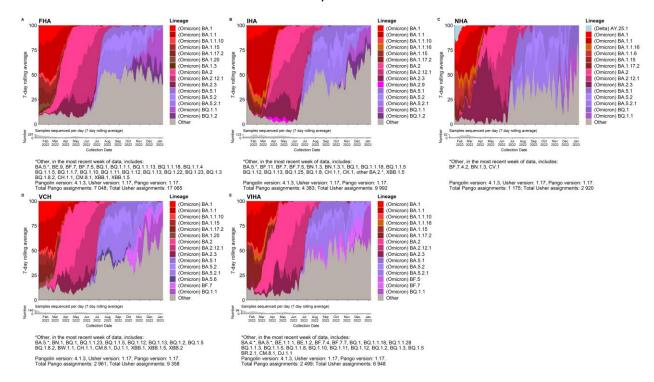
Collection Date

Pangolin version: 4.1.3, Usher version: 1.17, Pango version: 1.17. Total Pango assignments: 20 882; Total Usher assignments: 49 497

Lineages in the Other category listed with an asterisk * (e.g. BF.7.*) include all descendants within the parent variant. Data from the PLOVER system at the BCCDC Public Health Lab.

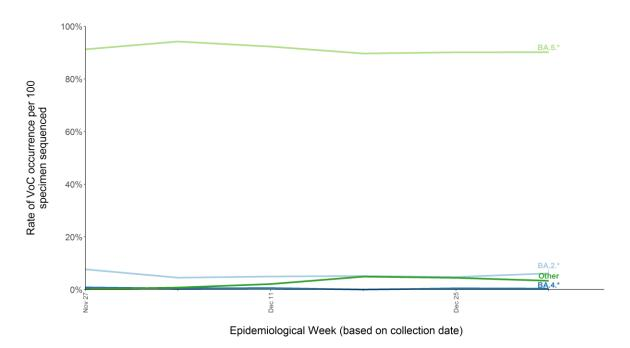
As shown in Figure 2, Omicron sub-lineages have different prevalence distribution in each health authority. Lineages sequenced in the most recent week of data available categorized as 'Other' are listed in the footnote of the figure.

Figure 2. Fifteen most prevalent lineages in British Columbia by Health Authority, January 1, 2022 - January 07, 2023



Pangolin designation beyond three sub-lineages (e.g. BA.5.x.x.x) results in the assignment of a new naming convention whereby a new lineage (e.g. BE) is assigned. These new designations (e.g. BE, BM, etc.) are collapsed in their parental lineage (e.g. BA.5*) in Figure 3. Recombinants are collapsed in the 'Other' category.

Figure 3. Proportion of lineages # sequenced over the past 6 weeks from 20 November, 2022 to January 07, 2022

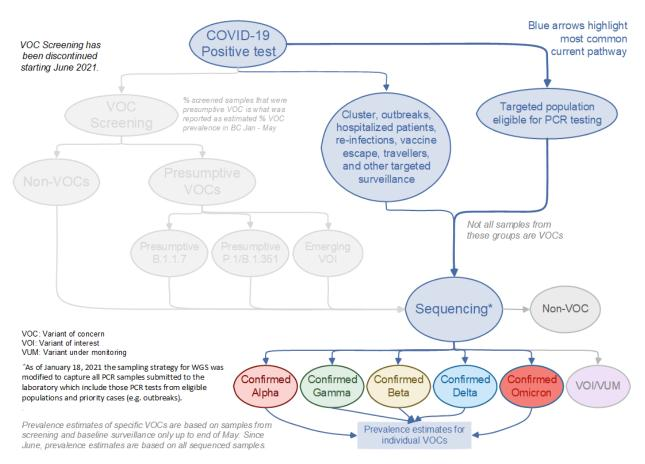


[#] See appendix for the definitions of VOC lineages

Monitoring of Variants

BCCDC Public Health Laboratory is continuously monitoring for both VOCs and VOIs and it is tracking a regularly updated Variants Under Monitoring (VUMs) by adapting and optimizing its sampling strategy. To address the latest VOC, Omicron, sequencing of all positives samples was resumed with retrospective specimens collected from November 15th 2021 - December 20th 2021. The sampling strategy for WGS was modified starting December 21st 2021 to capture a subset of representative positive specimens in addition to the priority cases (including outbreaks, long-term care, vaccine escape, travel-related, hospitalization). Reflecting the current testing guidelines, most sequencing is now through positive PCR samples as shown in Figure 4. As of October, 2022 priority cases no longer include travel testing due to the ending of COVID-19 emergency border measures.

Figure 4. Overview of the screening and sequencing process applied to positive COVID-19 tests in BC, Jan 2023.



Please note the turnaround time sequencing which takes approximately 7-11 days, but it could also take longer if there are lab backlogs or if there are delays in receiving current positive samples from frontline laboratories.

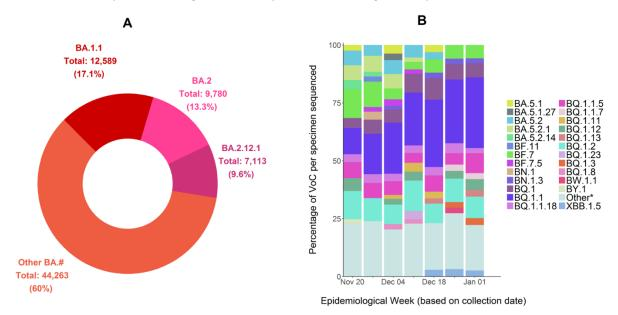
Whole genome sequencing (WGS)

Whole genome sequencing (Illumina only) was performed on 185,275 specimens up to epi week 1 (January 01 - January 07) in BC. Figure 4 above illustrates BC's whole genome sequencing strategy of COVID cases.

The VOCs represent a cumulative 85.6% of all the variants that were detected in the province since the start of the pandemic (see <u>WGS frequency of lineages table</u> on BCCDC website). The Delta (n = 57,837) and Omicron (n = 73,745) variants account for largest proportion of the VOCs. Omicron includes B.1.1.529, the parent lineage, and BA sub-lineages (Figure 5 and appendix Table).

Figure 5. Distribution of Omicron**

Panel A: three most prevalent lineages cumulatively; Panel B: sublineages in the past 6 weeks

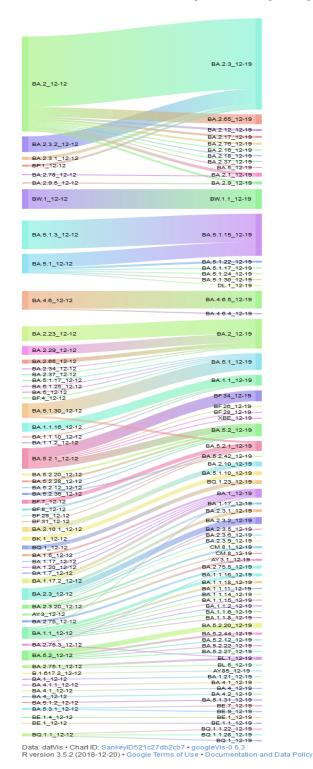


Lineages with less than 10 samples sequenced a week are binned into `Other`

^{**} These counts represent the total number of samples (not cases) sequenced.

BCCDC Public Health Laboratory updates the lineage assignment tool (Pangolin), on an at least weekly basis, to reflect current lineage classification changes as shown in Figure 6.

Figure 6. Lineage assignment changes* in Pangolin



6

Appendix — VOC Lineages*** Table

voc	Associated Lineages
Alpha	B.1.1.7, Q.*
Beta	B.1.351, B.1.351.*
Gamma	P.1, P.1.*
Delta	B.1.617.2, AY.*
Omicron**	B.1.1.529, BA.*, BA, BC, BD, BE, BF, BG, BH, BJ, BK, BL, BM, BN, BP, BQ, BR, BS, BT, BU, BV, BW, BY, BZ, CA, CB, CC, CD, CE, CF, CG, CH, CJ, CK, CL, CM, CN, CP, CQ, CR, CS, CT, CU, CV, CW, CY, CZ, DA, DB, DC, DD, DE, DF, DG, DH, DJ, DK, DL, XE, XG, XH, XJ, XK, XL, XM, XN, XP, XQ, XR, XT, XU, XV, XW, XY, XZ, XAA, XAB, XAC, XAD, XAE, XAF, XAG, XAH, XAJ, XAK, XAL, XAM, XAN, XAP, XAQ, XAR, XAS, XAT, XAU, XAV, XAW, XAZ, XBB, XBC, XBD, XBE

^{*} Indicates an additional numerical value (e.g. Q.1).

^{**} Lineages starting with X indicate a recombination of Omicron variants.

^{***} Lineage assignments are based on the use of Pangolin, an epidemiological lineage assignment tool (github.com/cov-lineages/pangolin); these may change with time as new SARS-CoV-2 genomic data becomes available.