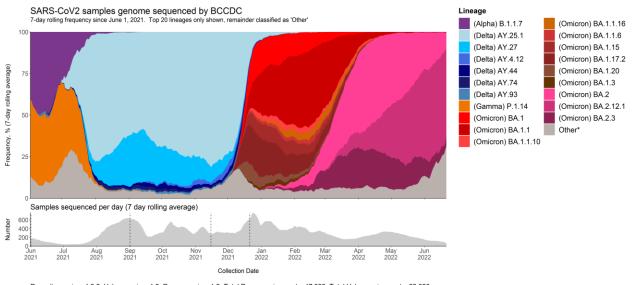
Weekly update on Variants of Concern (VOC)

Jun 29, 2022

Of all positive samples sequenced* in epi week 24 (June 12 - June 18) in BC, ~ 99% were confirmed Variants of Concern (VOCs). Over time, the distribution of variants demonstrate the temporality and changing nature of VOCs circulating as shown in Figure 1. In total, there have been 141 BA.4 samples and 287 BA.5 samples sequenced in BC. While we are starting to see increases in BA.5, BA.2.12.1 is still the most common sublineage. In terms of serious outcomes, hospitalization rates are similar across all sublineages at this time.

Data from epi week 24 may reflect partial data; estimates are expected to change as more specimens are received and sequenced.





Pangolin version: 4.0.6, Usher version: 1.9, Pango version: 1.9. Total Pango assignments: 47 993; Total Usher assignments: 68 086 *Other includes other BA.2*, BA.5, BA.4 in the most recent week of data.

*Data from the PLOVER system at the BCCDC Public Health Lab.

**Dashed lines indicate the time of changes in whole genome sequencing (WGS) sampling strategy (epi week 22: all positive samples; epi week 36: transition from full sequencing to sequencing a subset of 10% of representative samples in addition to all targeted samples, while keeping a monthly census of all positive samples on the first week of the month; epi week 46: transition to WGS of all positive samples; epi week 51: transition from full sequencing to sequencing a subset of representative positive samples in addition to priority cases (including outbreaks, long-term care, vaccine escape, travel-related, hospitalization)). As shown in Figure 2, Omicron sub-lineages have different prevalence distribution in each health authority, accounting for about 99% of positive specimens sequenced. In the past week, lineages classified as "Other" include several sub-lineages of BA.2 as well as BA.4 and BA.5

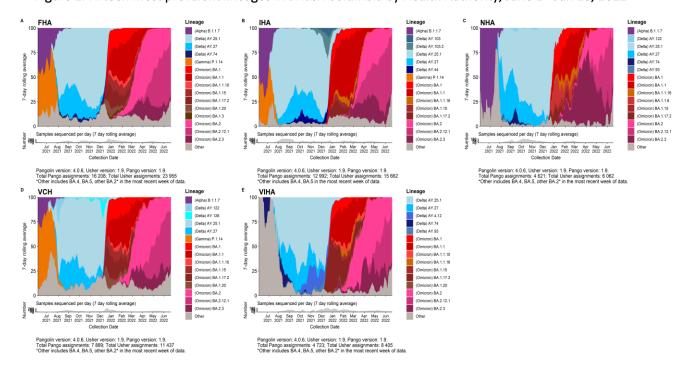


Figure 2. Fifteen most prevalent lineages in British Columbia by Health Authority, June 1 - Jun 18, 2022

As shown in figure 3, the estimate of the distribution of VOC lineages[#] varies by health authority. Please note that these estimates for latest epi week 24 (June 12 - June 18) may change as more sequencing results are analyzed and given the lag in receipt of positive samples from frontline laboratories.

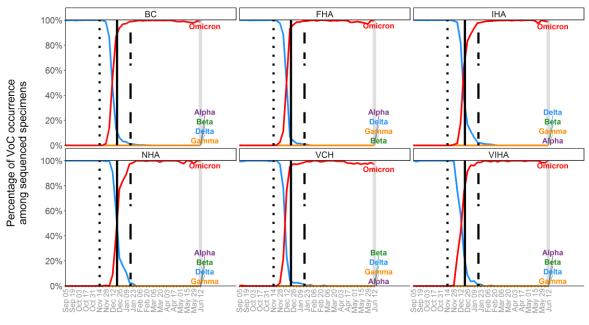


Figure 3. Estimated Sample prevalence[^] of VOCs by lineage by epi week of collection date

Epidemiological Week (based on collection date)

See appendix for the definitions of VOC lineages

^ Sample prevalence is calculated as the rate of occurrence of a given VOC lineage per 100 positive lab samples. It was estimated from the proportion of presumptive VOC from screening and the proportion of confirmed VOC via sequencing (excluding outbreaks and targeted surveillance) until May 30th, 2021 when BC transitioned to WGS on all positive cases. From week 13 (March 28, 2021), VOC screening results with both E484K and N501Y mutations are assumed to be Gamma, given a very low prevalence of Beta in BC. As of week 22 (May 30, 2021), prevalence of VOC is estimated from sequencing results only.

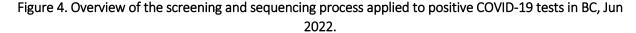
Grey shaded box can reflect partial data due to a lag in receipt of positive samples from front line laboratories and turn around time of 7 to 11 days from sample collection to WGS analysis; estimates are expected to change as more specimens are received and sequenced.

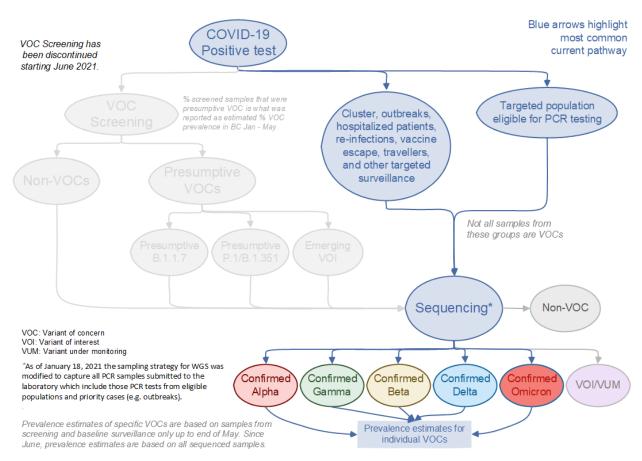
Dotted line indicates the time of transition to WGS of all positive samples on November 15, 2021 (epi week 46). Solid line indicates the time of transition to WGS of a subset of representative positive samples in addition to priority cases (including outbreaks, long-term care, vaccine escape, travel-related, hospitalization). on December 21st, 2021 (epi week 51).

Dashed-dotted line indicates transition to the most recent change in testing guidelines and exclusion of RAT. Trends from Jan 18th onwards represent those in targeted populations (health care workers, clinically extremely vulnerable, etc).

Monitoring of Variants

BCCDC Public Health Laboratory is continuously monitoring for both VOCs and VOIs and it is tracking a regularly updated Variants Under Monitoring (VUMs). There are numerous VOIs, and they may not necessarily become VOCs. Once a VOI becomes a VOC, it will be added to our VOC reporting. As of September 2021 BC changed its sampling strategy for sequencing to report on the provincial number of variants based on weekly point prevalence. To address the latest VOC Omicron, sequencing of all positives samples was resumed with retrospective specimens collected from November 15th 2021 - December 20th 2021. Due to the rising number of cases in the province, the sampling strategy for WGS was modified starting December 21st 2021 to capture a subset of representative positive specimens in addition to the priority cases (including outbreaks, long-term care, vaccine escape, travel-related, hospitalization) as shown in Figure 4. **Note**: As of June 11, 2021 border testing samples will no longer be in the pool of priority cases for sequencing given the pause of the federal program of random testing of vaccinated travelers arriving by air.





Please note the turnaround time sequencing which takes approximately 7-11 days, but it could also take longer if there are lab backlogs or if there are delays in receiving current positive samples from frontline laboratories.

Whole genome sequencing (WGS)

Whole genome sequencing (Illumina only) was performed on 164,483 specimens up to epi week 24 (June 12 - June 18) in BC, of which 142,909 came back as variants under closer observation. Figure 4 above illustrates BC's whole genome sequencing strategy of COVID cases.

The VOCs represent a cumulative 98.2% of all the variants that were detected in the province (see <u>WGS frequency of lineages table</u> on BCCDC website). The Delta (n = 57,836) and Omicron (n = 55,924) variants account for largest proportion of the VOCs. Delta includes B.1.617.2, the parent lineage, and many AY sub-lineages, while Omicron includes B.1.1.529, the parent lineage, and BA sub-lineages (Figure 5 and appendix Table).

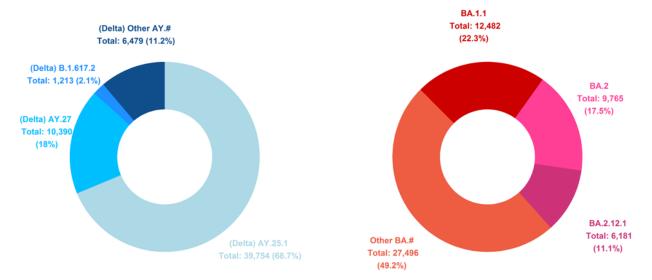


Figure 5. Cumulative Distribution of the three most prevalent Delta and Omicron lineages**

** These counts represent the total number of samples (not cases) sequenced.

BCCDC Public Health Laboratory updates the lineage assignment tool (Pangolin), on an at least weekly basis, to reflect current lineage classification changes. Figure 6 below demonstrates how these updates affect changes in the Delta and Omicron variants from one sub-lineage to another over time.

BA.2.12 2022-06-06	BA.2.12.1 2022-06-09	BA.2.12.1 2002200210 2022-06-13	BA.2.12.1 2022-06-15
DALL IL_LOLLOOOD	DV.2.12.1_2022-00-00	DALL TE.T_EMELBOLIG_EDEL-00-TO	DALL. 12. 1_2022-00-10
	BA.2.23.1 2022-06-09	BA.2.23.1 2822208210 2022-06-13	BA.2.23.1 2022-06-15
	-		-
BA.2.23_2022-06-06	BA.2_2022-06-09	BA.2_2022-06-10 BA.2_2022-06-13	BA.2_2022-06-15
BA.2.34 2022-06-06	BA.2.3.1 2022-06-09	BA.2.3.1 2023B4621301 2022-06-13	BA.2.3.1 2022-06-15
BA.2.1 2022-06-06	BA.2.10.2 2022-06-09	BA.2.10.2 2000010 2022-06-13	BA.2.10.2 2022-08-15
BA.2.5 2022-06-06	BA.2.3_2022-06-09	BA.2.3 2022-068402.3 2022-06-13	BA.2.3 2022-06-15
BA.2.7 2022-06-06			
BA.2.3 2022-06-06	BA.1.1_2022-06-09	BA.1.1_2022-06B#01.1_2022-06-13	BA.1.1_2022-06-15
BA.2.10 2022-06-06	BA.1.1.16_2022-06-09	BA.1.1.16_2EE2406-16_2022-06-13	BA.1.1.16_2022-06-15
BA.2.3.2_2022-06-06	BA.1.1.10_2022-06-09	BA.1.1.10_2022406-10_2022-06-13	BA.1.1.10_2022-06-15
	BA.1.1.15_2022-06-09	BA.1.1.15_2622406-16_2022-06-13	BA.1.1.15_2022-06-15
BA.1.1.15_2022-06-08	BA.1.1.2_2022-06-09	BA.1.1.2_2023B46H1102_2022-06-13	BA.1.1.2_2022-06-15
BA.1.1.16_2022-06-06	BA.1.1.8_2022-06-09	BA.1.1.8_20225464.1108_2022-06-13	BA.1.1.8_2022-06-15
BA.1.1.2_2022-06-06	BA.1.6_2022-06-09	BA.1.6_2022-06B#01.6_2022-06-13	BA.1.6_2022-06-15
BA.1.1.18_2022-06-06	BA.1_2022-06-09	BA.1_2022-06-10 BA.1_2022-06-13	BA.1_2022-06-15
BA.1.1_2022-06-06	AY.43_2022-06-09	AY.43_2022-06-14Y.43_2022-06-13	AY.43_2022-06-15
BA.1.20_2022-06-06	BA.2.37 2022-06-09	BA.2.37 2022 86.2037 2022-06-13	BA.2.37 2022-06-15
BA.1.5 2022-06-06	BA.2.38 2022-06-09	BA.2.38 2022 86.208 2022-06-13	BA.2.38 2022-06-15
BA.1.7 2022-06-06	BA.2.11 2022-06-09	BA.2.11 2022-BB-2011 2022-06-13	BA.2.11 2022-06-15
AY.43.8 2022-06-06	BA.2.9 2022-06-09	BA 2.9 2022-069402.9 2022-06-13	BA.2.9 2022-06-15
BA.2 2022-06-06	BA.2.13 2022-06-09	BA.2.13 2022-86-2013 2022-06-13	BA.2.13 2022-06-15
BA.1 2022-06-06	BA.2.36 2022-06-09	BA.2.36 2022-B6-2036 2022-06-13	BA.2.36 2022-06-15
DA.1_2022-00-00	BA.2.29 2022-06-09	BA.2.29 2022-86-2029 2022-06-13	BA.2.29 2022-08-15
	BA.2.20 2022-06-09	BA.2.20 2022-86-2020 2022-06-13	BA.2.20 2022-06-15
	BA.2.8 2022-06-09	BA.2.8 2022-068402.8 2022-06-13	BA.2.8 2022-06-15
	BA.1.7 2022-06-09	BA.1.7 2022-069401.7 2022-06-13	BA.1.7 2022-06-15
	BA.1.18 2022-06-09	BA.1.18 2022-86-1018 2022-06-13	BA.1.18 2022-06-15
	BA.1.21 2022-06-09	BA.1.21 2022-86-1021 2022-06-13	BA.1.21 2022-06-15
BA.1.15.1 2022-06-06	BA.1.15 2022-06-09	BA.1.15 2022-86-1015 2022-06-13	BA.1.15 2022-06-15
B.1 2022-06-06	B.1.616 2022-06-09	B.1.616 2022-86416016 2022-06-13	B.1.616 2022-06-15
BA.1.17.2 2022-06-06	BA.1.17 2022-06-09	BA.1.17 2022-86-1017 2022-06-13	BA.1.17 2022-06-15
BA.1.17 2022-06-06	BA.1.17.2 2022-06-09	BA.1.17.2 2022-00-13 BA.1.17.2 2022-00-13	BA.1.17.2 2022-06-15
BA.1.18 2022-06-06	BA.1.15.2 2022-06-09	BA.1.15.2 2022-00-13	BA.1.15.2_2022-06-15
BA.1.15 2022-06-06	BA.1.15.1 2022-06-09	BA.1.15.1 2022-00-13	BA.1.15.1 2022-06-15
BA.5 2022-06-06	BA.5.1 2022-06-09	BA.5.1 2022-068405.1 2022-06-13	BA.5.1 2022-06-15
BA.5_2022-00-00 B.1.617.2 2022-06-06	AY.46.6 2022-06-09	AY.48.6 2022-08-46.6 2022-06-13	AY.46.6 2022-06-15
			A1.40.0_2022-00-10
Data: datVis • Chart ID: Sanke	evID2b1015471680 • googleVis-0.6.3	3	

Figure 6. Lineage assignment changes* in Pangolin

Data: datVis • Chart ID: SankeyID2b1015471680 • googleVis-0.6.3 R version 3.5.2 (2018-12-20) • Google Terms of Use • Documentation and Data Policy Provincial Health Services Authority

Appendix – VOC Lineages*** Table

voc	Associated Lineages
Alpha	B.1.1.7, Q.*
Beta	B.1.351, B.1.351.*
Gamma	P.1, P.1.*
Delta	B.1.617.2, AY.*
Omicron	B.1.1.529, BA.*

* Indicates an additional numerical value (e.g. Q.1).

*** Lineage assignments are based on the use of Pangolin, an epidemiological lineage assignment tool (github.com/cov-lineages/pangolin); these may change with time as new SARS-CoV-2 genomic data becomes available.