# Weekly Reporting of COVID-19 Cases, Hospitalizations, and Deaths

Data up to April 09, 2022

## Section A: Numbers for COVID-19 Cases, Hospitalizations, and Deaths

**Table 1:** Weekly Reporting of COVID-19 Cases, Hospitalizations, and Deaths<sup>1</sup>

	-								
	FHA	FHA IHA NHA		VCH	VIHA	— Total			
Cases reported		_			-				
Apr. 03 - Apr. 09	511	523	107	307	322	1,770			
Mar. 27 - Apr. 02	389	458	145	333	377	1,703			
Hospital admissions									
Apr. 03 - Apr. 09	108	34	14	43	34	233			
Mar. 27 - Apr. 02	88	49	12	42	39	230			
30-day all-cause mortality <sup>2</sup>									
Apr. 03 - Apr. 09 <sup>3</sup>	6	8	0	2	7	23			
Mar. 27 - Apr. 02	3	5	4	3	5	20			
Mar. 20 - Mar. 26	6	2	3	2	0	13			

<sup>1</sup> Numbers provided for previous weeks may differ from week to week as data become more complete and are updated over time.

<sup>2</sup> Includes COVID-19 and non-COVID-19 related deaths occurring within 30 days from a positive lab result. See Data Notes for more information.

<sup>3</sup> Numbers in grey area are expected to increase as data become more complete.

#### Table 2: Cumulative totals<sup>1</sup> of COVID-19 Cases, Hospitalizations, and Deaths

	Health Authority						
	FHA	IHA	NHA	VCH	VIHA	• 00C <sup>2</sup>	Total
Cases reported		-	-	-	-		-
	159,441	63,300	29,550	72,566	33,754	391	359,002
Hospital admissions							
	9,287	3,533	1,864	3,896	1,623	17	20,220
30-day all-cause mortality <sup>3</sup>							
Pre-transition (case linelist)	1,348	367	330	716	241	0	3,002
Post-transition (automated linkage)	8	12	0	5	9	0	34

<sup>1</sup> COVID-19 surveillance in BC began in January 2020. The transition to weekly reporting on April 2, 2022 corresponded to changes in data sources. See Data Notes for more information.

<sup>2</sup> OOC = Out of country

<sup>3</sup> See Data Notes for more information.

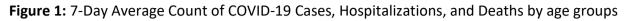


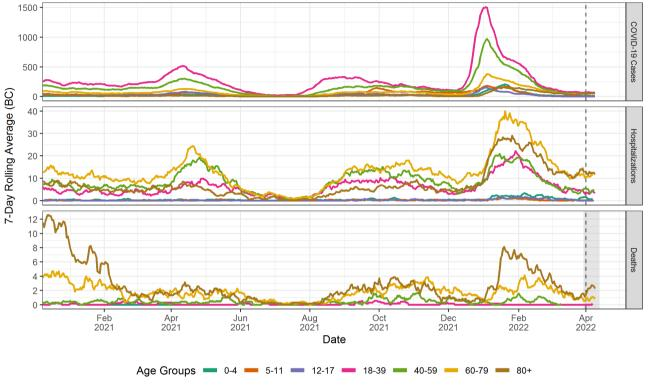
### **Section B: Data Notes**

- **Cases**. Total COVID-19 cases include lab-confirmed, lab-probable and epi-linked cases. From January 2020 to April 1, 2022 cases included those reported by the health authorities and positive laboratory results in the Provincial Laboratory Information Solution or Sunquest. As of April 2, 2022 only cases with positive laboratory results in the Provincial Laboratory Information Solution or Sunquest are included. The number of cases is reported by the day of their lab result.
- From January 2020 to April 1, 2022 cases were reported by health authority of residence or reporting health authority; cases whose primary residence is outside of Canada were reported as "Out of Canada". As of April 2, 2022 health authority is based on the case's address provided during lab testing and cases from outside of BC are not included. Please note that the health authority of residence and the health authority reporting the case do not necessarily indicate the location of exposure or transmission.
- **Hospitalizations**. From January 2020 to April 1, 2022, hospitalizations include those reported by the health authorities. As of April 2, 2022, hospitalizations are defined as those individuals who had any COVID-19 hospitalization recorded in the Provincial Health Services Authority's Provincial COVID-19 Monitoring Solution. Single day episodes (e.g. admission, discharge on same date) are excluded. Hospital admissions is reported by date of admission.
- **Deaths**. From January 2020 to April 1, 2022, deaths include those reported by the health authorities. As of April 2, 2022, deaths are any COVID-19 lab positive cases who have died from any cause (COVID-19 or non-COVID-19, as recorded in Vital Statistics, BC Ministry of Health) within 30 days of their first positive lab result date. Death is reported by date of death. All-cause mortality is being used because cause of death takes approximately 8 weeks to be recorded. Retrospective evaluations of underlying cause of death will be done by the BCCDC, in addition to the data provided in this report, to better understand true COVID-19 mortality.
- Hospitalizations and deaths may be incomplete (i.e. under-estimated) in the most recent weeks owing to the data systems timing and processes.
- Numbers provided for previous weeks may differ from week to week as data become more complete and are updated over time.
- Provincial BCCDC COVID-19 products provide information on cases, hospitalizations and deaths:
  - BCCDC COVID data trends Main webpage for dashboards, reports and maps related to COVID-19.
  - BC COVID-19 Dashboard Provincial and health authority level reporting of case incidence, death, hospitalization and laboratory data.
  - BCCDC Regional Surveillance Dashboard Provincial and regional reporting of case, hospitalization, critical care, and vaccine data, including interactive maps.
  - BCCDC COVID-19 Epi App Case incidence, death, hospitalization, laboratory and limited vaccine data for regional and global comparisons.
  - Situation Report provides a more in-depth look at COVID-19 epidemiology, data and key trends including wastewater surveillance and MIS-C.
  - Variant report Information on variants in BC.
- The BCCDC Mortality App reports on all-cause deaths in the province, including COVID-19.

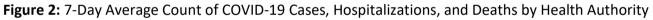


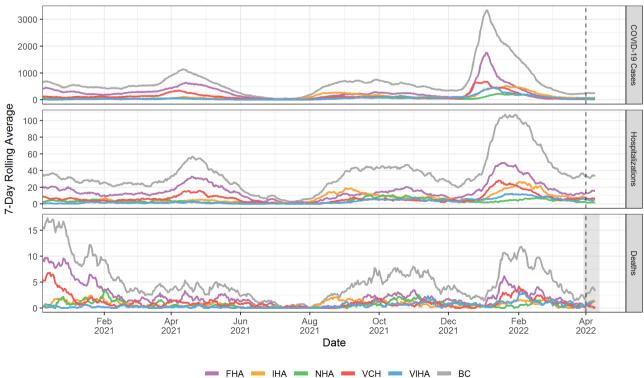
## **Section C: Supplementary Figures**





Numbers in grey area are expected to increase as data become more complete Dash line: System Transition Date





Numbers in grey area are expected to increase as data become more complete Dash line: System Transition Date