2012-13: Number 18, Weeks 11-12

March 10 to 23, 2013



Prepared by BCCDC Influenza & Emerging Respiratory Pathogens Team

Influenza activity in BC continues at low levels

	Contents:		
British Columbia:		International:	Page 7
Sentinel Physicians	Page 2		_
Children's Hospital ER	Page 2	Novel Coronavirus update	Page 7
Medical Services Plan	Page 3	Avian Influenza update	Page 7
Laboratory Surveillance	Page 5	2013-14 Recommended	
ILI Outbreaks	Page 6	Vaccine Components	Page 8
Canada:		Other:	
FluWatch Activity levels	Page 6	List of Acronyms	Page 9
NML Strain Characterization	Page 6	Web Sites	Page 9
NML Antiviral Resistance	Page 7	Outbreak Report Form	<u>Page 10</u>

Summary

In weeks 11-12 (March 10 to 23, 2013), most indicators suggest that influenza activity in BC remains low. The proportion of medical visits with an influenza diagnosis was lower than the 10-year median throughout the province. The proportion of patients with influenza-like illness among those presenting to sentinel physicians was low and within the expected range for this time of year. Less than a quarter of the specimens tested at the provincial laboratory were positive for influenza, predominantly influenza B. One lab-confirmed influenza A/H3N2 outbreak was reported from a long-term care facility in Interior Health Authority in week 11. At the BC Children and Women's Centre Laboratory, few influenza viruses were detected, but most of these were influenza B. RSV remained the most common virus detected overall.

Report disseminated March 28, 2013 Contributors: Helen Guiyun Li, Lisan Kwindt, Naveed Janjua, Danuta Skowronski


2012-13: Number 18, Weeks 11-12

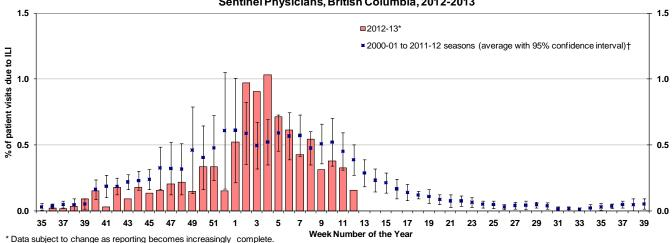
March 10 to 23, 2013

British Columbia

Sentinel Physicians

In weeks 11 and 12, the proportion of patients with influenza-like illness (ILI) among those presenting to sentinel physicians was 0.33% and 0.15% respectively, lower than the previous week and within or below the expected range for this time of year. To date 64% and 48% of sentinel physician sites have reported for weeks 11 and 12 respectively.



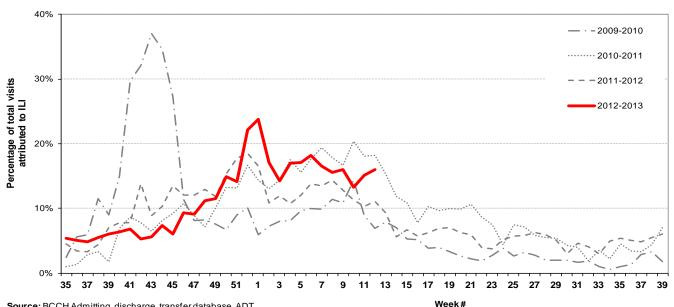


† Historical values exclude 2008-09 and 2009-10 seasons due to atypical seasonality.

BC Children's Hospital Emergency Room

The proportion of BC Children's Hospital ER visits attributed to "fever and cough" or flu-like illness was 15.1% in week 11 and 16.0% in week 12, consistent with the expected level for this time of year. Note: the report for week 12 does not include data for March 23 due to technical issues with the system.

Percentage of Patients Presenting to BC Children's Hospital ER with Presenting Complaint (Triage Chief Complaint) of "Flu," "Influenza," or "Fever/Cough", by Week



Source: BCCH Admitting, discharge, transfer database, ADT Note: Data from 2010-11 and 2011-12 is based on new system (Triage Chief Complaint) not directly comparable to data for 2009-10. In bulletins before week 9 of 2011-12 season, data is based on old system.

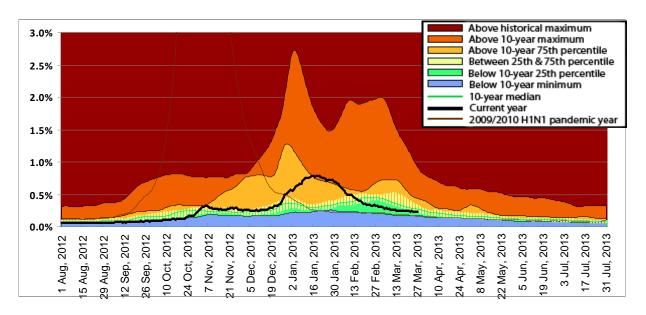
2012-13: Number 18, Weeks 11-12

March 10 to 23, 2013

Medical Services Plan

During weeks 11-12, influenza illness as a proportion of all submitted BC Medical Services Plan (MSP) claims was below the 10-year median level throughout the province.

Influenza Illness Claims* British Columbia

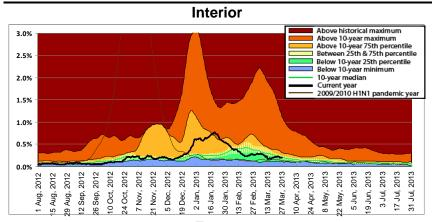


^{*} Influenza illness is tracked as the percentage of all submitted MSP general practitioner claims with ICD-9 code 487 (influenza). Data provided by Population Health Surveillance and Epidemiology, BC Ministry of Health Services

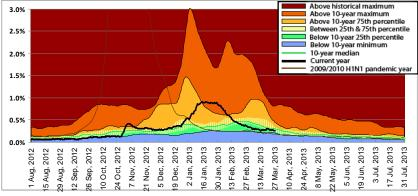
Notes: MSP week beginning 1 August 2012 corresponds to sentinel ILI week 31; Data current to 27 March 2013.

2012-13: Number 18, Weeks 11-12

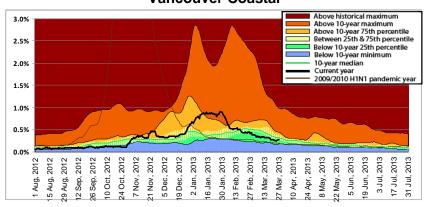
March 10 to 23, 2013



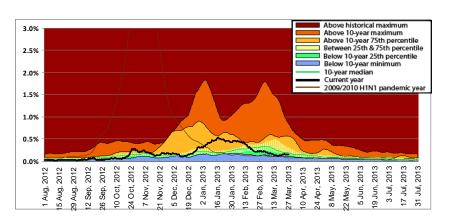
Fraser



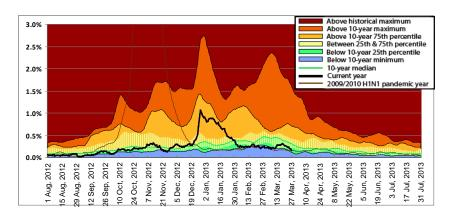
Vancouver Coastal



Vancouver Island



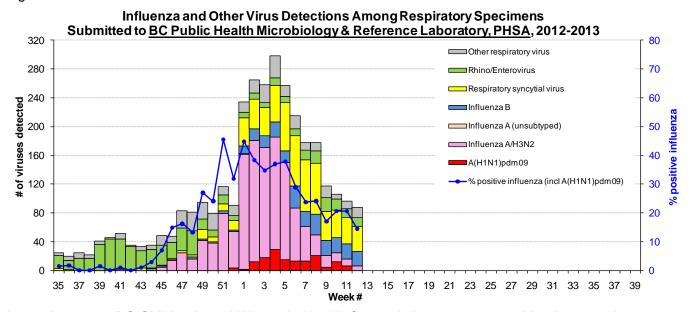
Northern



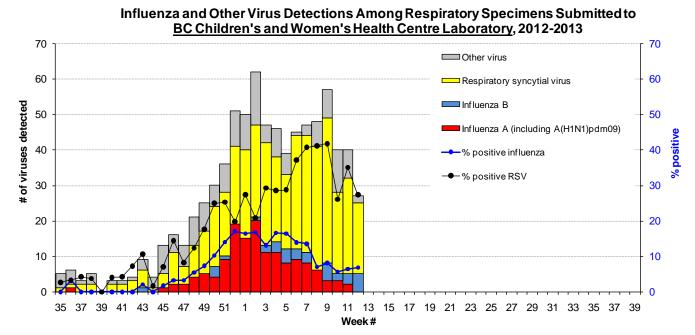
2012-13: Number 18, Weeks 11-12 March 10 to 23, 2013

Laboratory Reports

As reported by the BC Public Health Microbiology & Reference Laboratory, PHSA, for weeks 11-12, 365 specimens were tested for influenza. Among them, 64 (17.5%) were positive, including 23 influenza A from all Health Authorities but Northern [15 A/H3N2 and 8 A(H1N1)pdm09], and 41 influenza B from all Health Authorities. Of note, the proportion of influenza detections that are type B is on the rise, accounting for more than half of the influenza detections in each of the past three weeks. Other significant detections included RSV and rhino/enterovirus.



In weeks 11-12, BC Children's and Women's Health Centre Laboratory reported having tested 150 respiratory specimens, of which 10 (6.7%) were positive for influenza, including 8 influenza B and 2 influenza A (un-subtyped). RSV (47/150, 31.3%) remained the most common detection. Human metapneumovirus and parainfluenza were also sporadically detected.



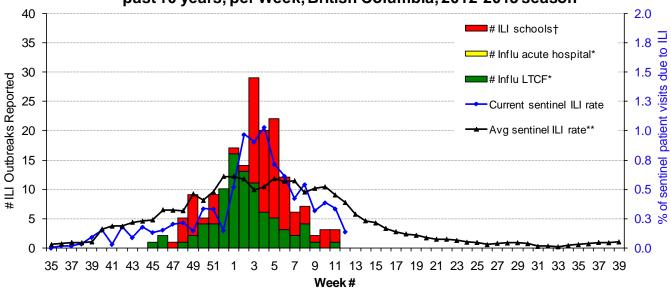
Data provided by Virology Department at Children's & Women's Health Centre of BC

2012-13: Number 18, Weeks 11-12 **March 10 to 23, 2013**

ILI Outbreaks

In weeks 11-12, one lab-confirmed influenza A/H3N2 outbreak was reported from a long-term care facility (LTCF) in IHA in week 11, bringing the total lab-confirmed influenza LTCF outbreaks in BC to 86 for the current season (since week 40, 30 September 2012): 36 in Fraser, 21 in Interior, 12 in Vancouver Coastal, 13 in Vancouver Island, and 4 in Northern Health Authority¹. Two school ILI outbreaks were further reported from Northern Health Authority in week 11.

Number of Influenza and Influenza-Like Illness (ILI) Outbreaks Reported, Compared to Current Sentinel ILI Rate and Average Sentinel ILI Rate for past 10 years, per Week, British Columbia, 2012-2013 season



- * Facility influenza outbreak defined as 2 or more ILI cases within 7-day period, with at least one case laboratory-confirmed as influenza.
- † School ILI outbreak defined as >10% absenteeism on any day, most likely due to ILI.

FluWatch (week 11; 10-16 March 2013)

In Canada, the proportion of respiratory specimens positive for influenza continued to decline. However, among them, the proportion of influenza B detections increased over the previous eight weeks from 2.1% in week 3, to 55.4% in week 11. The overall proportion of tests positive for other respiratory viruses also increased in week 11 compared to the previous week. Several indicators, including the number of regions reporting widespread or localized activity, the ILI consultation rate, and the proportion of prescriptions for antivirals decreased in week 11. Similar to the previous week, most paediatric hospitalizations were associated with influenza B. www.phac-aspc.gc.ca/fluwatch/

National Microbiology Laboratory (NML): Strain Characterization

From September 1, 2012 to March 21, 2013, 798 isolates were collected from provincial and hospital labs and characterized at the NML as follows:

- 470 A/Victoria/361/2011-like (H3N2)[¶] from NFLD, PEI, NS, NB, QUE, ONT, MAN, SASK, ALTA and BC;
- 128 A/California/07/2009-like [A(H1N1)pdm09]* from NFLD, NS, NB, QUE, ONT, SASK, ALTA and BC;
- 40 B/Brisbane/60/2008-like** from NB, QUE, ONT, MAN, SASK, ALTA and BC;
- 160 B/Wisconsin/01/2010-like[†] from NB, QUE, ONT, SASK, ALTA, BC and NWT;

[¶]Numbers subject to change upon further reconciliation of reports.

^{**} Historical values exclude 2008-09 and 2009-10 seasons due to atypical seasonality.

¹ indicates a strain match to the recommended H3N2 component for the 2012-2013 northern hemisphere influenza vaccine † belongs to the B Yamagata lineage, and is the recommended influenza B component for the 2012-2013 northern hemisphere influenza vaccine.

^{*} indicates a strain match to the recommended H1N1 component for the 2012-2013 northern hemisphere influenza vaccine.

^{**} belongs to the B Victoria lineage, which was the recommended influenza B component for the 2011-2012 northern hemisphere influenza vaccine.

2012-13: Number 18, Weeks 11-12

March 10 to 23, 2013

NML: Antiviral Resistance

From September 1, 2012 to March 21, 2013, drug susceptibility testing was performed at the NML for influenza A/H3N2 (oseltamivir: 462; zanamivir: 461; amantadine: 772), A(H1N1)pdm09 (oseltamivir: 106; zanamivir: 104; amantadine: 114), and influenza B isolates (oseltamivir: 162; zanamivir: 162). The results indicated that all isolates were sensitive to oseltamivir and zanamivir, while all influenza A isolates were resistant to amantadine.

INTERNATIONAL

USA: during week 11 (ending March 16, 2013), influenza activity remained elevated in the United States but decreased in most areas. The proportion of deaths attributed to pneumonia and influenza (7.6%) remained just above the epidemic threshold of 7.5%. The proportion of outpatient visits for influenza-like illness continued to decrease and was at the national baseline of 2.2% in week 11. The percentage of specimens testing positive for influenza continued to decline. Eight hundred and ninety-nine (16.3%) specimens tested were positive for influenza viruses, including 28.1% influenza A (predominantly A/H3N2 among those subtyped), and 71.9% influenza B. www.cdc.gov/flu/weekly. In **Europe** (ECDC report to 17 March 2013), more countries reported declining or stable influenza activity in week 11 except Romania where ILI rates had not yet peaked. The proportion of influenza-positive sentinel specimens had remained above 50% since week 4, with a peak of 61% in week 5, but decreased more sharply from week 10 (54%) to week 11 (46%). Since the beginning of this season, a roughly even distribution of influenza virus types has been observed, about 50% each for type A and type B viruses. Among influenza A viruses, after increasing from week 2, the proportion of A(H1N1)pdm09 remained unchanged since week 7 at about 60% of specimens subtyped.

http://ecdc.europa.eu/en/publications/Publications/Forms/ECDC_DispForm.aspx?ID=1080

Influenza activity throughout the temperate region of **Asia** (WHO report of 15 March 2013) decreased overall except in Mongolia and the Republic of Korea where activity persisted. Only low levels of influenza activity were reported across the **tropical regions** of the world and activity in countries of the southern hemisphere remained at inter-seasonal levels. **Of note**, a few A(H1N1)pdm09 virus isolates from three European countries were found to have a neuraminidase amino acid substitution, indicating resistance to oseltamivir.

www.who.int/influenza/surveillance_monitoring/updates/latest_update_GIP_surveillance/en/index.html

Novel Coronavirus

The WHO reported two new confirmed cases of infection with the novel coronavirus (NCoV), including one case in Saudi Arabia (notified 23 March 2013) with a history of contact with a previous patient, who recovered and was discharged from hospital. The second case is a 73-year-old-male from the United Arab Emirates who died in hospital on 26 March 2013. To date, WHO has been informed of a global total of 17 confirmed cases of human infection with NCoV, including 11 deaths. Detailed information is available at: www.who.int/csr/don/2013_03_26/en/index.html

Avian Influenza

As reported by CIDRAP News

(www.cidrap.umn.edu/cidrap/content/influenza/avianflu/news/mar2513scan1.html), the United Nations Food and Agriculture Organization (UN FAO) has identified another lab-confirmed case of avian influenza A/H5N1 in Egypt. The adult woman became sick on 3 March 2013, a few days after close contact with sick and dead backyard poultry. Confirmation from the WHO is pending.

2012-13: Number 18, Weeks 11-12

March 10 to 23, 2013

WHO Recommendations for 2012-13 Northern Hemisphere Influenza Vaccine

On 23 February 2012, the WHO announced the recommended strain components for the 2012-13 northern hemisphere vaccine:

A/California/7/2009 (H1N1)pdm09 virus

A/Victoria/361/2011 (H3N2)-like virus*

B/Wisconsin/1/2010 (Yamagata lineage)-like virus*

* These two of the three recommended components are different from the northern hemisphere seasonal TIV vaccines produced and administered in 2010-11 and 2011-2012.

For further details, see:

www.who.int/influenza/vaccines/virus/recommendations/2012 13 north/en/index.html

WHO Recommendations for 2013-14 Northern Hemisphere Influenza Vaccine

On 21 February 2013, the WHO announced the recommended strain components for the 2013-14 northern hemisphere vaccine:

A/California/7/2009 (H1N1)pdm09 virus

A/Victoria/361/2011 (H3N2)-like virus*

B/Massachusetts/2/2012-(Yamagata lineage)-like virus**

- *For A/H3N2, it is recommended that A/Texas/50/2012 be used as the A(H3N2) vaccine component because of antigenic changes in earlier A/Victoria/361/2011-like vaccine viruses (such as IVR-165) resulting from adaptation to propagation in eggs.
- ** This one of the three recommended components is different from the northern hemisphere seasonal TIV vaccines produced and administered in 2012-13.

For further details, see:

www.who.int/influenza/vaccines/virus/recommendations/2013 14 north/en/index.html

2012-13: Number 18, Weeks 11-12

March 10 to 23, 2013

Contact Us:

Communicable Disease Prevention and Control (CDPACS): BC Centre for Disease Control (BCCDC)

List of Acronyms

ACF: Acute Care Facility
Al: Avian influenza

FHA: Fraser Health Authority
HBoV: Human bocavirus

HMPV: Human metapneumovirus **HSDA**: Health Service Delivery Area **IHA**: Interior Health Authority

ILI: Influenza-Like Illness LTCF: Long-Term Care Facility

MSP: BC Medical Services Plan **NHA:** Northern Health Authority

NML: National Microbiological Laboratory A(H1N1)pdm09: Pandemic H1N1 influenza

RSV: Respiratory syncytial virus

VCHA: Vancouver Coastal Health Authority VIHA: Vancouver Island Health Authority WHO: World Health Organization

Web Sites

1. Influenza Web Sites

Canada - Flu Watch: www.phac-aspc.gc.ca/fluwatch/

Washington State Flu Updates: www.doh.wa.gov/EHSPHL/Epidemiology/CD/fluupdate.pdf

USA Weekly Surveillance reports: www.cdc.gov/flu/weekly/

European Influenza Surveillance Scheme:

ecdc.europa.eu/EN/HEALTHTOPICS/SEASONAL_INFLUENZA/EPIDEMIOLOGICAL_DATA/Pages/Weekly_Influenza Surveillance Overview.aspx

WHO - Global Influenza Programme: www.who.int/csr/disease/influenza/mission/

WHO - Weekly Epidemiological Record: www.who.int/wer/en/

Influenza Centre (Australia): www.influenzacentre.org/

 $Australian\ Influenza\ Report: \underline{www.health.gov.au/internet/main/publishing.nsf/content/cda-surveil-ozflu-flucurr.htm}$

New Zealand Influenza Surveillance Reports: www.surv.esr.cri.nz/virology/influenza weekly update.php

2. Avian Influenza Web Sites

World Health Organization – Avian Influenza: www.who.int/csr/disease/avian_influenza/en/ World Organization for Animal Health: www.oie.int/eng/en index.htm

3. This Report On-line: www.bccdc.ca/dis-cond/DiseaseStatsReports/influSurveillanceReports.htm

version: 26 Oct 2011

Influenza-Like Illness (ILI) Outbreak Summary Report Form

Please complete and email to ilioutbreak@bccdc.ca

Note: This form is for provincial surveillance purposes.

Please notify your local health unit per local guidelines/requirements.

ILI: Acute onset of respiratory illness with fever and cough and with one or more of the following: sore throat,

arthralgia, myalgia, or prostration which could be due to influenza virus. In children under 5, gastrointestinal symptoms may also be present. In patients under 5 or 65 and older, fever may not be prominent. Schools and work site outbreak: greater than 10% absenteeism on any day, most likely due to ILI. Residential institutions (facilities) outbreak: two or more cases of ILI within a seven-day period. Health unit/medical health officer notified? ☐ Yes ☐ No Reporting Information Person Reporting: _____ Title: _____ Contact Phone: _____ Email: _____ Health Authority: _____ HSDA:_____ Full Facility Name: First Notification (complete section **B** below: Section **D** if available) Is this report: Update (complete section **C** below; Section **D** if available) Outbreak Over (complete section **C** below; Section **D** if available) **First Notification** B Type of facility: Senior's Residence ☐ LTCF Acute Care Hospital (if ward or wing, please specify name/number: □ Workplace □ School (grades:) □ Other (_______ Date of onset of first case of ILI (dd/mm/yyyy): __DD / MMM /_YYYY Numbers to date Residents/Students Staff Total With ILI Hospitalized Died **Update AND Outbreak Declared Over** Date of onset for most recent case of ILI (dd/mm/yyyy): __DD_/_MMM_/_YYYY If over, date outbreak declared over (dd/mm/yyyy): DD / MMM / YYYY Residents/Students Numbers to date Staff Total With ILI Hospitalized Died **Laboratory Information** Specimen(s) submitted? ☐ Yes (location: _____) ☐ No ☐ Don't know