BRITISH COLUMBIA (BC) INFLUENZA SURVEILLANCE UPDATE

2008-2009

BC Centre for Disease Control ICY OF THE PROVINCIAL REALTH SERVICES AN

Travis Hottes, Naveed Janjua, & Danuta Skowronski BCCDC Influenza & Emerging Respiratory Pathogens Team Number 3: Weeks 47 to 48 Nov 16 – 29, 2008

Sporadic Influenza Activity in BC

Contents:						
Overview	Page 1					
Sentinel Physicians	Page 1					
ILI Outbreaks	Page 1					
Laboratory Reports	Page 1					
Oseltamivir Resistance	Page 1					
Canadian Data	Page 2					
International Data	Page 2					
Avian Influenza	Page 2					
Vaccine Composition	Page 3					
Activity Level Definitions	Page 3					
List of Acronyms	Page 3					
Web Sites	Page 3					
Weekly ILI Graph	Page 4					
ILI by Health Authority	Page 4					
ILI Outbreaks Graph	Page 5					
Lab Summary Graphs	Page 6					
ILI Outbreak Form	Page 7					

Highlights

During weeks 47 and 48 (Nov 16 - 29, 2008), BC laboratories reported eight positive respiratory specimens for influenza A and one positive specimen for influenza B. To date (Dec 5), ten influenza A viruses have been sub-typed as A/H1 in total this season; six of these A/H1 viruses have been assessed genotypically for oseltamivir resistance, and all showed this resistance mutation. No facility influenza outbreaks were reported, and the rate of ILI visits to physicians remains lower than average for this time of year.

Please remember to notify BCCDC if an outbreak of ILI occurs in your region, by emailing ilioutbreak@bccdc.ca. Please also complete and attach the outbreak report form (a copy is found at the end of this report).

Sentinel Physicians

Based on the historic range for this time of year, the rate of ILI visits to sentinel physicians was lower than expected in both weeks. In week 47, the percentage of all patient visits due to ILI was 0.12%, and in week 48, the percentage was 0.29%. (See graph and table on page 4.)

ILI Outbreaks

Since the start of the season (Sept 28), specimens have been submitted to BCCDC Laboratory Services in relation to 14 ILI outbreak investigations. Rhino/enterovirus was identified in 9 (64%) of the investigations; no pathogen was identified in the other 5 investigations. (See graph on page 5.)

Laboratory Reports

During weeks 47 and 48 (Nov 16 - 29), **BCCDC Laboratory Services tested 85** respiratory specimens. Influenza A was identified in seven specimens, and influenza B was identified in one specimen. Of the seven influenza A isolates, six were sub-typed as H1 (the other has not been sub-typed). Influenzapositive specimens were received from Interior, Fraser, Vancouver Coastal, and Vancouver Island Health Authorities. Twentyone specimens tested positive for rhino/enterovirus, 6 for RSV, 3 for parainfluenza, and 1 for adenovirus.

During weeks 47 and 48 (Nov 16 - 29), Children's and Women's Health Centre Laboratory tested 137 respiratory specimens. Influenza A was identified in one specimen. Thirty-eight specimens tested positive for RSV, 3 for parainfluenza, and 2 for adenovirus. (See graphs on page 6.)

BRITISH COLUMBIA (BC) INFLUENZA SURVEILLANCE UPDATE 2008-2009



Oseltamivir Resistance

During the 2007-08 season, oseltamivir resistance was identified among circulating A/H1N1 viruses worldwide. Testing in Canada indicated that 26% of last season's A/H1N1 isolates were resistant to oseltamivir. Influenza activity remains low, and only a small sample of viruses is yet available for assessment. To date (Dec 5), BCCDC has detected ten A/H1N1 isolates (dates: Nov 13 to Dec 3); six of these have been assessed for oseltamivir resistance, and all six show genotypic evidence of oseltamivir resistance. These specimens were from community-based cases of ILI; none was associated with an outbreak. The cases were mostly young adults (age range: 10 to 42), identified in 3 of the 5 Health Authorities.

Health care providers considering use of antivirals are advised to regularly consult surveillance updates and stay informed about influenza activity and resistance patterns throughout the season.

CANADA

Flu Watch

During weeks 47 and 48, sporadic activity was reported in BC, Alberta, Ontario, and Quebec. No outbreaks in LTCFs have been reported in Canada since week 36 of last season (Aug 31 - Sept 6). Since August 24, 2008 provincial/territorial laboratories have detected 71 cases of influenza, 48 influenza A and 23 influenza B. The national rate of ILI visits to sentinel physicians (17 and 18 cases per 1,000 visits during weeks 47 and 48 respectively) is within the expected range for this time of the season.

http://www.phac-aspc.gc.ca/fluwatch/

National Microbiology Laboratory

Since Sept 1 six influenza isolates from provincial and hospital labs have been characterized at the National Microbiology Laboratory (NML): one A/Brisbane/59/07(H1N1)-like* from Nova

Scotia, two A/Brisbane/10/07(H3N2)-like*one from BC (week 43: Oct 19 - 25) and one from Ontario, two B/Florida/04/06(Yamagata)like*—one from Alberta and one from Ontario, and one B/Malaysia/2506/04(Victoria)-like from Alberta. * indicates a strain match to the vaccine component.

Antiviral Resistance

Drug susceptibility testing at the NML showed that the H1N1 isolate from Nova Scotia was sensitive to amantadine but resistant to oseltamivir and that one of the H3N2 isolates (from BC) was resistant to amantadine but sensitive to oseltamivir (the other has not yet been tested for antiviral resistance). All three influenza B viruses were found to be sensitive to oseltamivir.

INTERNATIONAL

A low level of Influenza activity was reported during week 47 (Nov 16 - 22) in the United States. Localized activity was reported in one state (Hawaii), and sporadic activity was reported in 19 states and the District of Columbia. The rate of ILI visits to sentinel physicians was below national baseline levels. For information about influenza surveillance indicators in the United States, please visit: http://www.cdc.gov/flu/weekly/.

Low levels of influenza activity in Europe were reported during weeks 47 and 48. Since week 40 of this season, 20 countries (of the 27 providing data) have reported sporadic laboratory-confirmed cases of influenza. Of the 430 influenza virus detections in Europe since the start of the season (week 40), 395 (92%) were influenza A, and of those subtyped, 90% were A/H3. For more information, please visit: http://www.eiss.org.

Avian Influenza

No new cases of human H5N1 AI have been reported by the WHO since Sept 10, 2008. Since 2003, the WHO has confirmed 387 human AI cases and 245 deaths. For more

BRITISH COLUMBIA (BC) INFLUENZA SURVEILLANCE 2008-2009 UPDATE



BC Centre for Disease Control AN MERCY OF THE MOVINGIAL REALTH SERVICES AUTHORITY

information on human avian influenza cases please visit:

http://www.who.int/csr/disease/avian_influenza For further information on confirmed avian influenza outbreaks in poultry, please visit: http://www.oie.int/downld/AVIAN%20INFLUEN ZA/A_AI-Asia.htm.

Vaccine Composition

This year's (2008-09) influenza vaccine contains the following virus antigens:

- A/Brisbane/59/2007(H1N1)-like
- A/Brisbane/10/2007(H3N2)-like Note: A/Uruguay/716/2007(H3N2) is antigenically equivalent to A/Brisbane/10/2007(H3N2) and may be included by vaccine producers.
- B/Florida/04/2006(Yamagata lineage)-like

Activity Level Definitions

Sporadic influenza activity: sporadically occurring ILI and laboratory-confirmed influenza during previous 4 weeks, with no outbreaks.

Localized influenza activity: as for sporadic activity, but with ILI outbreaks in schools and worksites, or laboratory-confirmed influenza outbreaks in residential institutions occurring in less than 50% of the influenza surveillance regions during the week of reporting.

Widespread influenza activity: as for localized activity, but with outbreaks occurring in greater than or equal to 50% of the influenza surveillance regions during the week of reporting.

Contact Us:

Epidemiology Services

BC Centre for Disease Control (BCCDC) 655 W. 12th Ave, Vancouver BC V5Z 4R4 Tel: (604) 660-6061 / Fax: (604) 660-0197 InfluenzaFieldEpi@bccdc.ca

List of Acronyms

Al: Avian Influenza
FHA: Fraser Health Authority
HPAI: Highly Pathogenic Avian Influenza
HSDA: Health Service Delivery Area
IHA: Interior Health Authority
ILI: Influenza-Like Illness
LTCF: Long Term Care Facility
NHA: Northern Health Authority
NML: National Microbiological Laboratory
OIE: World Organization for Animal Health
RSV: Respiratory syncytial virus
VCHA: Vancouver Coastal Health Authority
VIHA: Vancouver Island Health Authority
WHO: World Health Organization

Web Sites

1. Influenza Web Sites

Canada – Flu Watch: http://www.phac-aspc.gc.ca/fluwatch/ NACI Statement on Influenza Vaccination for the 2008-09 Season: http://www.phacaspc.gc.ca/publicat/ccdr-rmtc/08vol34/acs-3/indexeng.php Washington State Flu Updates: http://www.doh.wa.gov/ehsphl/epidemiology/CD/H TML/FluUpdate.htm USA Weekly Surveillance reports: http://www.cdc.gov/flu/weekly/ European Influenza Surveillance Scheme: http://www.eiss.org/index.cgi WHO - Global Influenza Programme: http://www.who.int/csr/disease/influenza/mission/ WHO - Weekly Epidemiological Record: http://www.who.int/wer/en/ Influenza Centre (Australia): http://www.influenzacentre.org/

2. Avian Influenza Web Sites

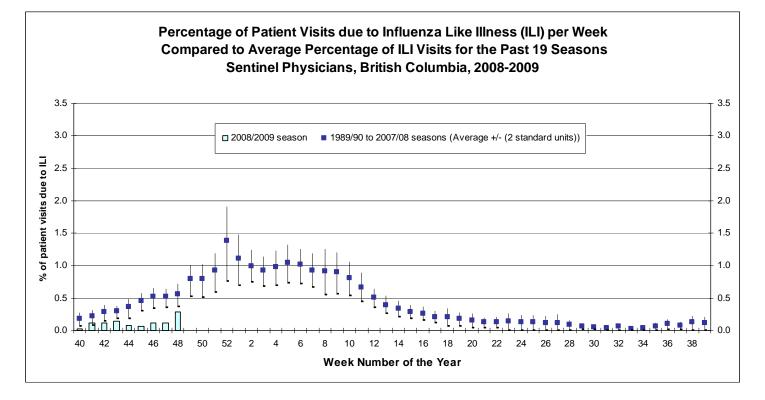
World Health Organization – Avian Influenza: <u>http://www.who.int/csr/disease/avian_influenza/en/</u> World Organization for Animal Health: <u>http://www.oie.int/eng/en_index.htm</u>

3. This Report On-line

http://www.bccdc.org/content.php?item=35



WEEKLY ILI

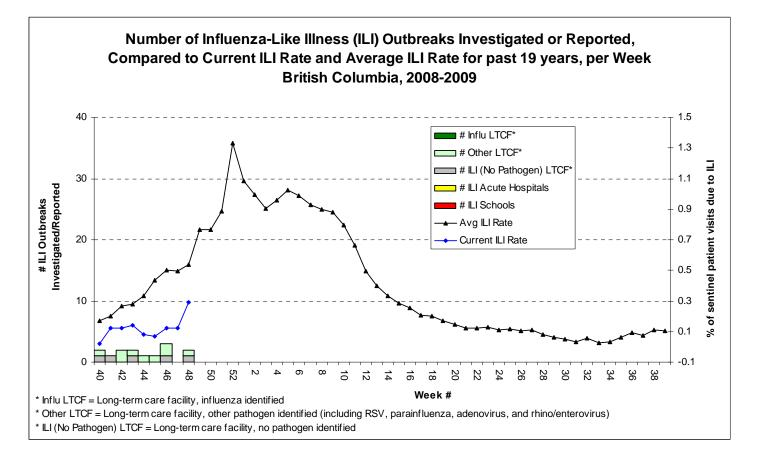


INFLUENZA-LIKE ILLNESS BY HEALTH AUTHORITY

	Week 47			Week 48		
HEALTH	Nov 16 – 22			Nov 23 – 29		
AUTHORITY	ILI Visits	Total Visits	% ILI	ILI Visits	Total Visits	% ILI
Fraser	6	2,640	0.23%	7	1,724	0.41%
Interior	0	387	0.00%	1	555	0.18%
Northern	0	201	0.00%	0	285	0.00%
Vancouver Coastal	1	1,495	0.07%	5	1,469	0.34%
Vancouver Island	1	2,005	0.05%	4	1,769	0.23%
BC Total	8	6,728	0.12%	17	5,802	0.29%

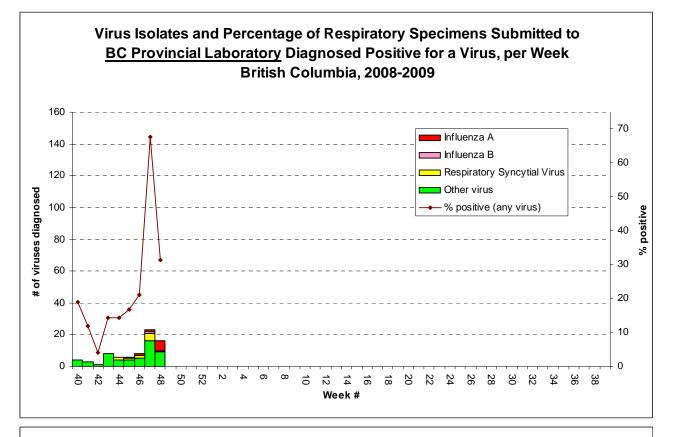


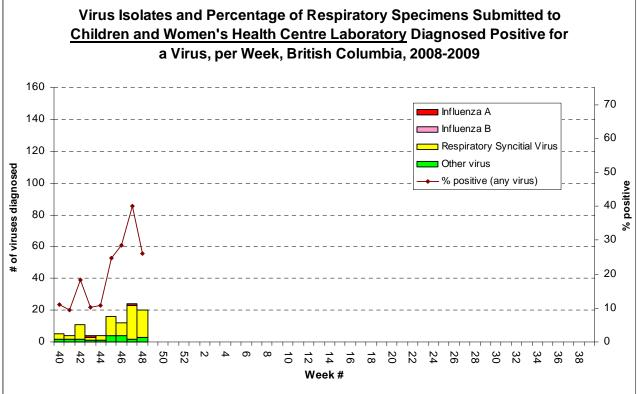
ILI OUTBREAKS





LABORATORY SUMMARY







Influenza-Like Illness (ILI) Outbreak Summary Report Form Please complete and email to ilioutbreak@bccdc.ca or fax to (604) 660-0197

ILI: Acute onset of respiratory illness with fever and cough and with one or more of the following: sore throat, arthralgia, myalgia, or prostration which could be due to influenza virus. In children under 5, gastrointestinal symptoms may also be present. In patients under 5 or 65 and older, fever may not be prominent.

Schools and work site outbreak: greater than 10% absenteeism on any day, most likely due to ILI.

Residential institutions (facilities) outbreak: two or more cases of ILI within a seven-day period.

SECTIO	SECTION A: Reporting Information							
Perso	Person Reporting: Title:							
	Contact Phone: Email:							
	lealth Authority: HSDA:							
Full F	acility Nar	ne:						
	s report:	 First Notification (complete section B below; Section D if available) Update (complete section C below; Section D if available) Outbreak Over (complete section C below; Section D if available) 						
SECTIO	SECTION B: First Notification							
Type of facility: □ LTCF □ Acute Care Hospital □ Senior's Residence (if ward or wing, please specify name/number: □ Workplace □ School (grades:) □ Other () □ □ □								
Date	of onset of	f first case of I	LI (dd/mm/yyyy):	//				
	Numb	ers to date	Residents/Students	Staff				
		Total						
	With ILI							
	Hospitalized							
	Died							
SECTION C: Update AND Outbreak Declared Over Date of onset for most recent case of ILI (dd/mm/yyyy): ///								
	Numb	ers to date	Residents/Students	Staff				
		Total						
	W	/ith ILI						
	Hos	pitalized						
		Died						
	SECTION D: Laboratory Information Specimen(s) submitted? □ Yes (location:) □ No □ Don't know							
lf	If yes, organism identified? ☐ Yes (specify:) ☐ No ☐ Don't know							